


Project: __



FEATURES

Precision and strength defines the new PARRILLA by MIBRASA®.

Thanks to the carefully engineered design with elevation system and positional brake, the Mibrasa[®] Parrilla effortlessly regulates the height of the grill from the heat of embers with maximum safety and minimum maintenance.

The Mibrasa[®] Parrilla lets us sear, cook and rest our ingredients, achieving the optimal result every time.

ERGONOMIC DESIGN. MAXIMUM QUALITY AND SECURITY

With a sloping grill, the grease runs down the weld-free grill bars to prevent grease build-up. Grease drips down to the collector with an easy to remove mechanism ready to clean.

The base is lined with refractory bricks to ensure maximum heat efficiency and resistance to pure fire. And the built-in cooling system in outer case guarantees a maximum level of security.

Built using quality steels providing strength and durability; ergonomically designed for practicality and ease of use, each feature plays a crucial part in delivering the ultimate grilling machine for every chef.

QUALITY GUARANTEE







Parrilla GMB 100

TECHNICAL INFORMATION

Fire up time ¹	30 min-average
Cooking temperature	482 °F
	250 °C
Initial charcoal load ¹	33 lb
	15 kg
Charcoal load duration ²	7 h
Equivalent power*	6 hp
	4.5 kW
Exhaust rate	205 gal/s
	2800 m³/h
Installation height*	27.56 in
	700 mm
Net weight ³	584 lb
	265 kg

*Approximate data 1. Consult instruction manual

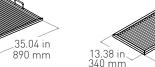
2. Will vary depending on quality of charcoal 3. Weight with accessories included

GRILL DIMENSIONS

24.80 in

630 mm\

HEATING RACK DIMENSIONS



- 3.38 in ______.20.07 in _______
- INCLUDED ACCESSORIES
- Round bar grill
- 2 heating rack grills
- Ash shovelEmber poker
- Mibrasa tongs
- Grill brush
- Mibrasa Ecofire fireligthers

OPTIONAL ACCESSORIES

- V-shape grill
- Extra round bar grill
- Parrilla stand

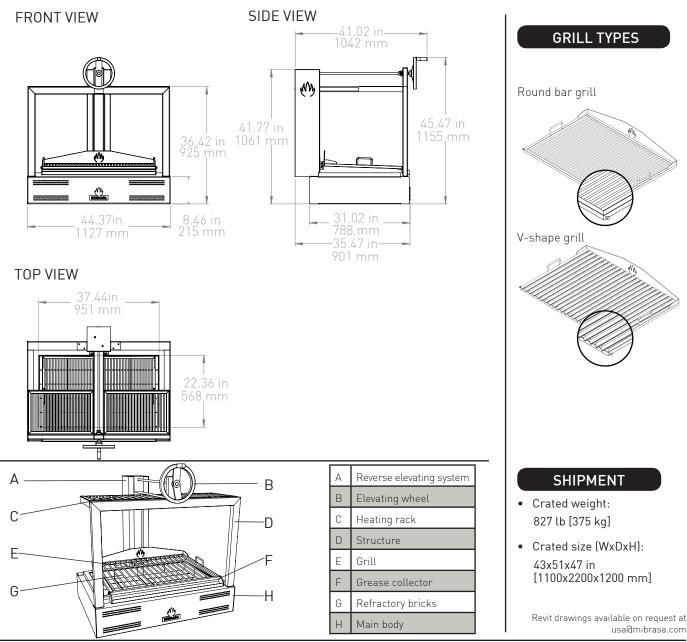
Specifications and design are subject to change without notice.

MIBRASA® USA Corp. 8950 SW 74th Ct., Suite 1406 Miami, Florida 33156 - U.S.A Ph: (408) 348 7607 - usa@mibrasa.com www.mibrasa.com

Rev. 5/19 Printed in U.S.A.



Parrilla GMB 100



Safety standards and installation guidelines

Combustible floor protection dimensions: a. 30 in [762 mm] to each side of the Parrilla

- b. 36 in [914 mm] in front of the Parrilla
- Clearances to combustible construction/other appliances: a. Unit to backwall = 7 in [460 mm]
 b. Unit to sidewalls = 28 in [720 mm]
- The workspace for the chef should be 27.56 in [700 mm] from the front of the Parrilla.
- A lifting device should be used whenever possible to lift the Parrilla and place on the countertop/stand.

For further information, please consult the instruction manual.

Specifications and design are subject to change without notice.

•